# Sunnyvale Age-Friendly Action Plan



City of Sunnyvale

## **Executive Summary**

In September 2017, the City of Sunnyvale was formally designated an Age-Friendly City by the World Health Organization (WHO) and AARP. This designation marked the beginning steps in Sunnyvale's Age-Friendly journey. The City of Sunnyvale prides itself on strategic and smart planning. As part of the commitment to be a



member of the Age-Friendly network, the City has developed an action plan encompassing its values and vision. By implementing this action plan, the City is taking steps to build a stronger community, keep people engaged and informed, and most importantly, utilizing older adults as an asset to help the City grow in a sustainable way.

The Library and Community Services Department is responsible for leading the Age-Friendly initiative. The action plan aligns to the eight domains WHO has identified that are known to influence the quality of life of older adults. The domains often overlap and cover both the social and built environment of a city.

Listed below are the Age-Friendly domains followed by specific goals that will be addressed in more detail later in this action plan.

#### 1) Outdoor Spaces and Buildings

Promote Sunnyvale as a safe and accessible city for all ages.

#### 2) Transportation

Provide access, resources, and opportunities for older adult mobility options

#### 3) Housing

Promote existing and develop new resources that enable older adults to stay in their current housing.

#### 4) Social Participation

Create opportunities within the community for social participation through new partnerships and services.

Maintain and increase access to technology, helping older adults stay connected in the community.

#### 5) Respect and Social Inclusion

Provide program and service opportunities leading to decreased social isolation among older adults.

Explore adapting our current services and programs to support older adults with disabilities.

#### 6) Civic Participation and Employment

Connect older adults with volunteer and employment opportunities.

### 7) Communication and Information

Promote Senior Center diversity through culturally appropriate programs and communication strategies.

#### 8) Community Support and Health Services

Increase health and wellness services and programs for older adults.

Increase awareness of and inclusion of older adults in emergency preparedness planning.





## **Table of Contents**

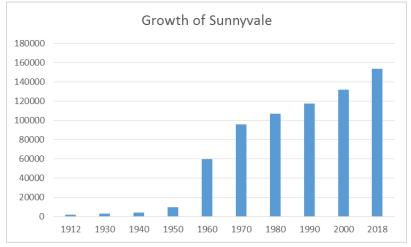
Community Analysis	1
Introduction to Sunnyvale	1
Demographic Overview	3
Age-Friendly Overview	
Background of Age-Friendly Sunnyvale	6
Introduction to the Action Plan	
Sunnyvale's Age-Friendly Process	7
Community Survey Results	3
Focus Group Findings	<u>c</u>
Sunnyvale Livability Index	10
Overview of Current Age-Friendly Efforts in City	11
Development of Action Plan	15
Action Plan	15
Outdoor Spaces and Buildings	
Transportation	
Housing	
Social Participation	19
Respect and Social Inclusion	20
Civic Participation and Employment	21
Communication and Information	23
Community Support and Health Services	24
Implementation Strategy	26
implementation strategy	20
D - ( - · · · · · ·	

## **Community Analysis**

#### **Introduction to the City of Sunnyvale**

The City of Sunnyvale was incorporated in 1912, when its population was 1,800 residents. Sunnyvale is considered the "Heart of Silicon Valley" and is the seventh most populous city in the San Francisco Bay Area. Its current population of 153, 656 makes it the second largest city

in Santa Clara County (World Population Review, 2019). Sunnyvale's first industries were the Hendy Ironworks and Libby Cannery, but during World War II, the city became more focused on the defense and aerospace industries. In the 1950s and 1960s, almost 65% of the City's housing was built



along with 50% of the industrial buildings; the population increased to 96,000. In the latter part of the Twentieth Century, Sunnyvale attracted more technology companies and its population continued to grow. This growth slowed in the early 2000's with the recession, but the economy of Sunnyvale has continued to rebound after 2005 with the development of new industries and jobs (Sunnyvale General Plan, 2011).



Sunnyvale is 22.69 square miles and lies between the cities of Santa Clara, Cupertino, Los Altos and Mountain View. Residential properties encompass 52% of the land use while industrial and office account for 26%, along with open space at 8%. (Community Development Department, 2006). Sunnyvale has been known for its long-range planning, which has kept the City sustainable through years of recessions and other fiscal challenges. Per research from SmartAsset, Sunnyvale was ranked as one of the safest cities in America in 2018 (Wood, 2019). The Department of Public Safety has the distinction of being one of the few departments that integrates police, fire and emergency response.

The City of Sunnyvale updated its General Plan in 2011. The General Plan is the tool that provides long-term goals and policies for the next 10-20 years along with information about the community. The goals are broad targets describing outcomes with policies identifying ways to achieve the goals. Sunnyvale's assets, as listed in the General Plan, are its mild climate, central location, quality public education, high level of public safety, innovative businesses, diverse population, responsive government, and quality parks, playgrounds, library and community centers. Issues include lack of an active downtown, lack of affordable housing, limited fiscal resources to meet a growing demand for public services, limited participation of many minority and foreign-born residents, lack of access to public and private services for those in northern areas and limited transportation options. One of the future challenges noted in the General Plan related to the aging population is the City's need to modify delivery of services for older adults to meet the needs of the growing aging population (Sunnyvale General Plan, 2011).

**Sunnyvale Values** (Sunnyvale Community Vision, 2011): Sunnyvale is an attractive, safe, environmentally-sensitive community which takes pride in the diversity of its people, the innovation of its businesses and the responsiveness of its government.

**Sunnyvale's Vision Statement:** It is the aspiration of the people of Sunnyvale to build upon the attributes which the City currently enjoys, so that Sunnyvale of the future will become:

- A strong, diverse community.
- A community with a vibrant and innovative local economy.
- A regional leader in environmental sustainability.
- A safe, secure and healthy place for all people.
- A city managed by a responsible and responsive government.
- A community with a distinctive identity.



In September 2018, the City Council began a discussion about whether to proactively address California Voting Rights Act (CVRA) concerns by submitting a Charter amendment to Sunnyvale voters that would change the electoral system to district-based voting. The City of Sunnyvale is currently exploring changing to a district-based electoral system for selecting City councilmembers. By City Charter, Sunnyvale currently has "at-large" elections for seven Council seats representing the entire city (as opposed to seats that represent defined geographic districts). It operates under a council-manager form of government. The City Manager is appointed by the Council and is responsible for providing leadership, strategic direction and guidance for the City. Under the City Manager, there are 10 departments that comprise the City's services and structure.

Sunnyvale Community				
Ci	ty Council			
City Mana	ger / City Attorney			
Department of Community Development   Department of Public Safety				
Department of Public Works	Department of Environmental Services			
Department of Finance	Department of Human Resources			
NOVA Department of Library and Community Service				
Office of the City Manager	Department of Information and Technology			

#### **Overview of Sunnyvale's Demographics**

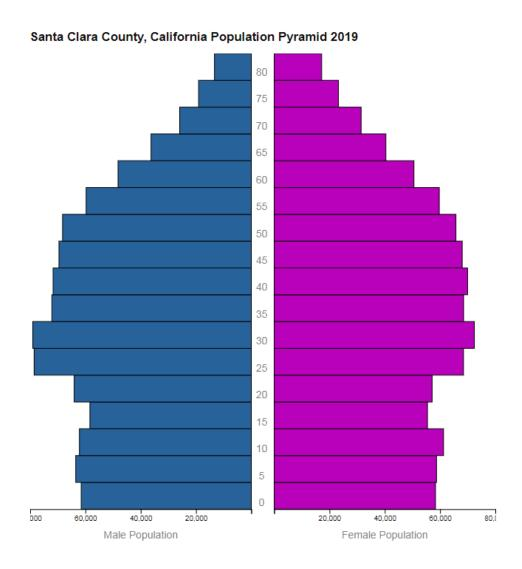
#### **Demographic Profile of Sunnyvale Residents**

The median age of all Sunnyvale residents is 35 years, with 68% between the ages of 15-64, 12% over 64 years and 20% under 14 years old. Sunnyvale's population is 33% White, 43% Asian and 18% Hispanic (ACS, 2012-2016). Approximately 44% of Sunnyvale's residents were foreign born. This is nearly 4 times higher than the U.S. average and speaks to the diversity of the City. When it comes to language, almost 50% of households speak a language other than English. Approximately 11% of the population's income falls below 150% of poverty level (US Census Bureau, 2005).

#### **Demographic Profile of Older adults 65+ in Sunnyvale**

The primary races for this age group are 60% White, 34% Asian and 8% Hispanic. Approximately 42% speak a language other than English, with 28% speaking English less than "very well." Of this age group, approximately 15% have incomes at 149% of the federal poverty level, or less. While this may seem like a relatively low percentage, if you compared the income of older adults to the Elder Index, which measures how much income older adults needs to live in Santa Clara County, this percentage increases to 30% (Elder Index, 2018).

The median age for this group is 74 years, with 6% between 65 to 74 years, 4% between 75 to 84 years and 2% over 84. Although the proportion of older adults in Sunnyvale is comparatively low right now, it is projected to increase over time.



This population pyramid highlights how Santa Clara County is expected to increase its population of ages 60+ by more than 200% from 2010-2060 with most of the growth occurring between 2010-2030. Within the 85+ age group, growth is expected at 605%, with most of the growth between 2030-2040. (Santa Clara County Population, 2019)

Sunnyvale's changing population mirrors that of Santa Clara County, which has spurred the development of the Age-Friendly initiative. During the 2011 County of Santa Clara's Board of Supervisor's State of the County Address, a Seniors' Agenda was formed to start addressing how the County and its Cities were preparing for the changing demographics. In 2015, the Seniors' Agenda recommended that Santa Clara County pursue designation as an Age-Friendly County, with each city also pursuing designations as Age-Friendly (County of Santa Clara, 2017).

#### **Overview of Age-Friendly**

The concept of Age-Friendly cities initiated from a study by the World Health Organization (WHO) to address two major global trends – rapid aging and increasing urbanization. From this study, WHO identified eight domains at the core of age-friendly cities and then further developed a checklist associated with each domain that cities could use to assess their "age-friendliness" (WHO, 2007).





#### **WHO Eight Domains of Livability**

- 1. Outdoor spaces and buildings
- 2. Transportation
- 3. Housing
- 4. Social participation
- 5. Respect and social inclusion
- 6. Civic participation and employment
- 7. Communication and information
- 8. Community support and health services

These domains often overlap. For example, without adequate transportation, social participation opportunities can be limited. Likewise, lack of adequate communication can impact social inclusion.

WHO supports cities and counties through the WHO network of age-friendly cities. Once jurisdictions make a commitment to enable people of all ages and abilities to be part of their community (WHO, 2007) they can submit their initial application. They then have two years to submit a three-year action plan to WHO and then continually evaluate and adjust progress.

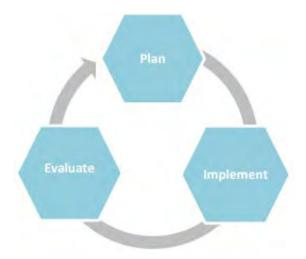
Alongside WHO, AARP also supports this work through their network of Age-Friendly Communities. AARP assists cities by facilitating their enrollment in the WHO and AARP network and provides assistance navigating through the assessment and implementation process (AARP, 2014). When cities or counties apply for an age-friendly designation they

Age-Friendly Sunnyvale Page 5

are making the "commitment to actively work toward making their city or county a great place to live for people of all ages" (AARP Livable Communities).

AARP provides a four-step framework for a fiveyear age-friendly program cycle: (AARP Network, 2015)

- 1. City enters a network
- Planning phase (Year 1-2) assessments/action plan developments
- Implementation and evaluation (Years 3-5)
- 4. Continuous improvement (Year 5+)



#### **Background**

On March 28, 2017, the City Council approved a study issue to explore the feasibility of obtaining an age-friendly city designation from the World Health Organization's Global Network of Age-friendly Cities and Communities (GNAFCC). Following this study, Sunnyvale applied for and received designation as an Age-Friendly City in September 2017. The Department of Library and Community Services Senior Center is leading this initiative. This is an opportunity for the City of Sunnyvale to develop a plan providing for continuous improvement that adjusts with changing demographics. The age-friendly initiative provides a platform for evaluating how well the City is doing and for identifying opportunities for future growth. The Senior Center is also using this as an opportunity to assess partner programs and identify gaps in operational efficiency.

Senior Center staff have years of experience working and building relationships with the community and county partners, helping to move this work forward. This three-year action plan focuses on the steps the Department of Library and Community Services plans to take to make progress in each domain.



Age-Friendly Sunnyvale Page 6

The purpose of Age-Friendly Sunnyvale is to:

- 1) Leverage the activities of all City Departments to maximize Age-Friendly outcomes.
- 2) Share data from assessments with other City Departments' to use in General Plan implementation or Study Issues.
- 3) Provide a framework the Senior Center can use to implement Age-Friendly initiatives.
- 4) Re-frame the City's perspective on its aging population.
- 5) Promote resource sharing to support livability for all ages.



## **Introduction to the Action Plan**

#### **Sunnyvale's Age-Friendly Process**

Senior Center staff utilized a variety of assessments to inform development of an action plan:

- 1) Age-Friendly Community Survey
- 2) Focus groups conducted throughout the community
- 3) Meetings with representatives from each City department
- 4) Review of the City's AARP Livability Index

The following sections provide an overview of these efforts and a summary of the findings from each area. Additionally, a copy of this report and updates on the status of Age-Friendly Sunnyvale will be posted to the Age-Friendly Sunnyvale website at <a href="https://sunnyvale.ca.gov/news/topics/agefriendly/default.htm">https://sunnyvale.ca.gov/news/topics/agefriendly/default.htm</a>.

#### **General Highlights of the Age-Friendly Community Survey:**

The Age-Friendly Community Survey was conducted between March and May of 2018. The survey was distributed by the staff of the Senior Center and was made available online through the City of Sunnyvale's OpenGov system. The survey was based on AARP's Livable Community Survey, meant to capture feedback regarding the eight domains of livability (AARP Community Survey, 2019). The survey included 49 questions; 388 community responses were collected.

As the survey was only printed in English, survey results are not entirely reflective of the community. About 82% of the respondents identified as White or Caucasian, 15% as Asian and 3% as other races. Most of the respondents, 94%, spoke English at home. In future surveys, the recommendation would be to have the survey printed in other languages to be more inclusive.

Overall, many respondents felt their City was a good place to live as they age; 92% responded that it is either very important or extremely important to be able to live independently in their home as they age.

While more than half of the respondents have lived in Sunnyvale for more than 25 years, the same number said it was either somewhat likely, very likely or extremely likely that they will move to a different home outside the city. The expense of homes and maintenance, needing a home that will help them live independently and needing more access to public transportation were cited as reasons.

Transportation and housing were two of the higher ranked concerns. Transportation issues included walkability of the City and concern about having affordable and reliable transportation options for when older adults can no longer drive themselves. When it comes to housing, affordability was one of the key concerns. The need for resources allowing people who own homes to stay in them for as long as they can was also identified.

Largely, older adults in Sunnyvale are very active and utilize open spaces and parks. While this survey demonstrated the need for projects that may be more complex, such as increasing the amount of affordable housing, it also identified smaller projects the City's Senior Center can undertake immediately to start improving livability and engaging more residents. These smaller projects comprise the goals addressed in this action plan.

#### **Focus Groups Findings**

Twelve focus groups were conducted throughout the City during May and June of 2018. Focus groups were held at mobile home parks, senior living facilities and other sites throughout Sunnyvale. Translators were used to garner feedback from residents who spoke Chinese or Spanish and notes were taken for each group. Positive feedback was heard around the quality of the City's parks, the services the library and senior center offer and the Department of Public Safety.

#### **Focus Group Summary**

DOMAIN	COMMON PARTICIPANT THEMES				
1) Outdoor Spaces	Improve streets/signage/sidewalks/lighting				
and Buildings	Improve sharing of sidewalks and pathways with bicyclists and other				
	non-motorized transportation				
	More outdoor seating options				
	Safety of intersections				
2) Transportation	Education on transportation services				
	Affordability				
	Bus stops that are too far away				
	Increased transportation support as the last mile is an issue				
3) Housing	Lack of affordable housing and increasing rents				
	Preservation of mobile home parks				
	Lack of senior living communities or long waitlists				
	Housing modifications – need more information and consider				
	changing income qualifications				
4) Social	Affordable and accessible (alternative locations) activities				
Participation	Increase access to technology				
	Opportunity for intergenerational activities				
5) Respect and	Provide older adults discounts to activities				
Social Inclusion	More awareness for businesses to be age-friendly				
	Inclusion of older adults in the community				
6) Civic	Increase awareness of volunteer opportunities				
Participation and	Highlight part time work opportunities for older adults				
Employment	Council meetings that are held at night				
7) Communication	Improve the information provided on city's website				
and Information	Provide more printed information				
	City's answer point only available during the day				
8) Community and	Some neighborhoods have more support than others				
Health Services	Not enough services for caregivers or those with dementia				
	Some areas of the city are isolated due to transit options and				
	locations, makes it hard to access services				

Age-Friendly Sunnyvale Page 9

#### Sunnyvale's Livability Index

Another way to understand the needs of older adults in Sunnyvale is to utilize the AARP Livability Index. The Livability Index is a signature initiative of the Public Policy Institute used to measure the quality of life in American communities across multiple dimensions. The Livability Index allows users to compare communities, adjust scores based on personal preferences and learn how to act to make communities more livable. Sunnyvale's average score across zip codes was 53.25 out of a possible 100. While that may seem low, Berkeley, one of the top ten livable cities, has a score of 64 (AARP Livability Index, 2018).

The livability index highlighted that overall health and access to health rated highly across all Sunnyvale zip codes. Transportation, environment, housing and engagement were lower than the other areas and identified as areas of improvement.

94086 94085 94087 94089 TOTAL INDEX SCORE TOTAL INDEX SCORE TOTAL INDEX SCORE TOTAL INDEX SCORE Livability Score 3 Livability Score @ Livability Score (2) Livability Score ? CATEGORY SCORE CATEGORY SCORE CATEGORY SCORE CATEGORY SCORE HOUSING HOUSING HOUSING HOUSING Affordability and access Affordability and access Affordability and access Affordability and access NEIGHBORHOOD NEIGHBORHOOD **NEIGHBORHOOD NEIGHBORHOOD** 63 Access to life, work, and play TRANSPORTATION TRANSPORTATION TRANSPORTATION TRANSPORTATION 42 46 Safe and convenient options Safe and convenient options Safe and convenient options Safe and convenient options **ENVIRONMENT** ENVIRONMENT 36 **ENVIRONMENT** 35 ENVIRONMENT 41 42 Clean air and water Clean air and water Clean air and water Clean air and water HEALTH HEALTH 82 HEALTH 86 89 HEALTH Prevention, access and quality Prevention, access and quality Prevention, access and quality Prevention, access and quality **ENGAGEMENT ENGAGEMENT ENGAGEMENT ENGAGEMENT** 32 Civic and social involvement Civic and social involvement 33 Civic and social involvement Civic and social involvement **OPPORTUNITY OPPORTUNITY OPPORTUNITY** Inclusion and possibilities **OPPORTUNITY** Inclusion and possibilities Inclusion and possibilities Inclusion and possibilities

#### **Overview of Current Age-Friendly Efforts**

Information about current age-friendly practices and future plans was gathered from City Departments. This assessment was very positive, as the City is already working toward serving a community for all ages.

#### **Library and Community Services:**

The Library and Community Services Department is one of the few combined departments in the state with a goal of providing a continuum of library, recreation and community services. The Department of Library and Community Services (LCS) is responsible for services enriching the quality of life for Sunnyvale residents by fostering life-long learning, promoting opportunities for play and leisure, and ensuring access to information, materials and community engagement activities. The Department is comprised of two Divisions—the Sunnyvale Public Library and the Sunnyvale Community Services Division

The Library sees between 1,700-1,800 visitors a day and provides a range of services and workshops for patrons of all ages. In addition to linking patrons to information and resource materials, the Sunnyvale Public Library offers a robust variety of programs and services promoting literacy,



learning and life-skills. The Library strives to create an environment fostering 21st century skills like collaboration, creative problem-solving, communication, technology, cross-cultural understanding and critical thinking. The Library provides high-speed internet and computer access, a digital learning lab, access to technology-related programs such as 3D printing and virtual reality, music and art programs, ESL classes, maker space programs, and special events celebrating the diversity of the Sunnyvale community.

The Sunnyvale Community Services Division provides access to programs and services in the areas of health, wellness, arts, recreation, and education. Programs are offered at the Sunnyvale Community Center complex which includes the Sunnyvale Recreation Center, the Sunnyvale Senior Center, the Indoor Sports Complex, the Sunnyvale Theater and the Creative Arts Center. The Community Services Division partners with a variety of non-profits, neighborhood associations, community groups and local schools to offer expanded services such as sports camps, parent education, food distribution, after-school sports, outdoor movies, mobile recreation, volunteer opportunities and community grants. The division manages the Columbia Neighborhood Center—a joint use facility between the City of Sunnyvale and the Sunnyvale School District that serves as a hub for recreation, education, and health services for the Columbia Middle School neighborhood. The Community Services Division is responsible for

the day-to-day programming of City parks and recreation facilities, working with the Public Works Department on the City's parks capital improvement program. The division is responsible for providing staff support to two City Commissions – the Arts Commission and the Parks and Recreation Commission.

Within the Community Services Division, the Special Populations Unit oversees services for older adults including recreation and fitness classes, drop in activities, special events, lifelong learning, health services and care management services. Therapeutic recreation programs are also provided to enhance quality of life for individuals with disabilities. Staff in Special Populations utilize in-house and partnered programming and manage operations of the Senior Center. Most recently, grant funding has been secured to implement a variety of evidence-based programming and augment the City's care services for adults. This unit is responsible for the coordination of the Age-Friendly Initiative and provides support to the Senior Center Advisory Committee (Adopted Budget 2018-2019).

#### **Community Development:**

This department has four main programs: Building Safety, Planning, Housing and Community Development Block Grants (CDBG) and Department Administration. Sunnyvale has several home improvement programs for lower-income residents that include home access grants, exterior paint grants, emergency grants and housing rehabilitation loans. Through CDBG funding, grants are given to community-based organizations that help finance older adult housing projects and support older adult programs such as congregate meal services, meal delivery, adult day services and legal services.

Sunnyvale is in the initial phases of developing a comprehensive housing strategy that will include an analysis of rent stabilization programs for mobile home parks, age-friendliness of housing, strategies to increase the affordable housing supply and strategies to help with the demand for affordable housing (Community Development, 2019).



Age-Friendly Sunnyvale Page 12

#### **Environmental Services:**

This department manages the City's environmental utility services, such as water and waste and leads coordination of the City's sustainability initiatives. Two age-friendly services are rear yard collection and annual household hazardous waste service. A major project is the development of the Climate Action Playbook, which identifies specific actions the City and community can take to implement climate action priorities (Environmental Services, 2019). This includes a goal reducing the number of vehicles on the road and encouraging use of alternative transportation options, such as transit, walking or biking – with major age-friendly benefits.

#### Finance:

The Finance Department is responsible for planning the City budget, managing contracts and bids, and utility billing. This department serves a high number of calls or walk-in visits from older adults. This department is aware of services and resources for older adults and others who may have challenges paying their bills and refer them to the City's Care Management Program (Finance, 2019).



#### **Human Resources:**

This department manages recruitment of employees, supports employee engagement and wellness programs, and provides training and development of employees and general volunteer recruitment and placement. Human Resources has recently provided employee training opportunities on working within a multi-generational workplace. The Human Resources Department also manages the recruitment and processing of all volunteers within the City, playing a vital role in civic engagement (Human Resources, 2019).

#### **NOVA Workforce Services:**

NOVA is a nonprofit, federally funded employment and training agency. NOVA is a unique service supporting seven cities in northern Santa Clara and all of San Mateo County, housed at the City of Sunnyvale. They provide a variety of services to job seekers and employers. More than 70% of the customers they serve are above the age of 45. One of their more recent programs focused on individuals over 50. The Mature Worker Job-Coaching Program provides one-on-one coaching, peer groups and specialized workshops addressing financial topics, professional appearances and working in a multi-generational workforce (NOVA, 2019).

#### <u>Department of Public Safety:</u>

Public Safety Officers are cross-trained as police officers, firefighters and emergency medical technicians. Their role inherently involves community engagement; they are active in providing

services and training to community members. Training for adults includes: personal emergency preparedness, community emergency response team, crime prevention, and volunteer opportunities. Officers are very knowledgeable about the services and supports that community members can access through the Senior Center and other community organizations (Department of Public Safety, 2019).

#### Public Works:

Public Works has five divisions: Engineering Services; Public Works Operations; Parks, Golf and Trees; Transportation, Traffic and Administration; and Property Management (Department of Public Works, 2019). Through this department, a Vision Zero Plan is being developed to eliminate traffic fatalities and severe injuries. Another project, the Fair Oaks Park Renovation, will create a Magical Bridge Playground, with an all-inclusive design to engage users of all ages and abilities. The Transportation Division is also preparing a comprehensive Active Transportation Plan that aims to address bicycle, pedestrian and Safe Routes to School needs throughout the City. Additionally, a Branch Library and Learning Center in partnership with the



Sunnyvale School District is being developed to create more access in an isolated area.
Replacement of the Washington Community Swim Center will also improve access with a zero-depth entry pool and increase therapeutic opportunities (Top 30 Project Summaries, 2019).

"We need more benches for people with disabilities who want to walk but have no place to rest for the next leg for their exercises"

#### **Development of action plan:**

The action plan is grounded in data gathered from the Age-Friendly Community Survey and focus groups. These assessments were done by Senior Center staff. Best practices from AARP's Age-Friendly Resource Guide, Action Plan Template, WHO checklist of essential features of Age-Friendly Cities and its publication, Global Age-friendly Cities: A Guide were also used to help guide the action plan.



While the City is already taking an overall approach to creating a livable community through the actions of the departments noted above, Library and Community Services is leading the development of specific age-friendly initiatives laid out in this plan. Other Library and Community Services staff will support the implementation of these action items and the management and tracking of the plan will be done within the Senior Center.

The active involvement of older adults has been a priority: most of the feedback utilized in the action plan came from older adults in the community, and the plan includes an ongoing Age-Friendly Advisory Group, which will help refine the action plan, implement action items and track progress. Following approval by the City Manager, the action plan will be reviewed with the Center's Advisory Group as well as with the City's Parks and Recreation Commission before being presented to the City Council.

## **Action Plan**

This plan creates livability goals promoting opportunities for older adults to be engaged in each of WHO's age-friendly domains. The plan addresses current barriers older adults face and takes action toward decreasing these barriers so all ages enjoy equitable access to quality of life in Sunnyvale. The action plan is broken down into eight domains with 11 goals and corresponding objectives.

Following the action plan is an implementation strategy summarizing the goals and identifying the potential community partners, approximate funding required, metrics staff will use to measure success, and a timeline.

"I am currently 68 and highly independent but watched what my parents went through once they were in their 80s. It was scary to watch. I have no one who could take care of me, so I'm eager to have Sunnyvale be a good place for aging!"

## 1) Outdoor Spaces and Buildings

Goal: Promote Sunnyvale as a safe and accessible city for all ages.

When it comes to outdoor spaces and buildings, many areas received high ratings in the community survey. The survey and focus groups found that while people enjoy having parks and community buildings in their area, access could be improved through the creation of safer walking paths for pedestrians and development of businesses that are responsive to the needs of older customers.

Priorities identified from the Age-Friendly survey respondents showed that:

- 80% felt it was either very important or extremely important to have well-maintained and safe parks within walking distance.
- 95% indicated the importance of sidewalks that are in good condition, free from obstacles and are safe and accessible.
- 87% noted it was very important or extremely important to have well-maintained public building and facilities that are accessible.

#### **Objectives:**

- 1) Promote pedestrian safety among older adults in the community.
  - a. Work with community partners to provide educational seminars on pedestrian safety.
  - b. Develop walking groups that include pedestrian safety components.
  - c. Partner with Department of Public Safety to provide pedestrian safety workshops and recruit pedestrian advocates.
- 2) Provide a forum for older adults that promotes walkability, safe transit options and information sharing among providers.
  - a. Work with other departments to gather input on transportation plans such as Vision Zero or the City's Active Transportation Plan.
  - b. Utilize pedestrian advocates to assess walkability in different areas of Sunnyvale.
  - c. Provide information to older adults on how they can share their concerns regarding streets and sidewalks.
- 3) Utilize parks to promote exercise and programming opportunities.
  - Encourage the inclusion of age-friendly equipment when building new parks (Magical Bridge).



- Identify park buildings in North and South Sunnyvale that are in the proximity of higher density senior housing to increase older adult programming opportunities.
- 4) Educate local retailers in age-friendly practices.
  - a. Create and provide a short guide of age-friendly recommendations that retailers such as grocery stores, banks or pharmacies, can implement.
  - b. Invite local retail staff to a community workshop on best practices for providing customer support to older adults.

## 2) Transportation

Goal: Provide access, resources, and opportunities for older adult mobility options.

Older adults in Sunnyvale are highly reliant on their cars and value their independence. Almost 8,000 older adults in Sunnyvale are over 75 years old, an age at which, per a 2017 Insurance Institute for Highway Safety report, older adults are less likely to have a driver's license or have decreased the amount they drive. Developing information and resources for alternative older adult mobility options is key to keeping older adults engaged in the community.

The Age-Friendly Community Survey found that:

- 93% of those surveyed drove themselves. This was followed by walking, using taxis or Uber, biking, and public transit. The lowest ranked option was asking others to drive.
- 83% felt it was very important or extremely important to have affordable, accessible
  and convenient transportation along with special transportation services for those with
  disabilities.
- 89% surveyed noted it was either very important or extremely important to have safe and reliable public transportation, including safe stops and waiting areas.
- Over 90% of those surveyed felt well-maintained streets, easy to read traffic signs, enforced speed limits, well-lit streets and safe intersections were very important or extremely important.

#### **Objectives:**

- Develop a transportation guide for older adults to encourage use of alternative mobility options.
  - a. Identify transportation resources and providers in Sunnyvale.
  - b. Provide training opportunities for utilizing public transit, including but not limited to VTA and paratransit services.
- 2) Continue offering driver safety classes.

"The community should provide transportation, either free or very low cost, for aging seniors not able to drive to appointments...doctor, hair, etc."

- 3) Library and Community Services staff will conduct a feasibility study on the development of a pilot transportation program.
  - a. Define the area and needs to be served.
  - b. Hold focus groups to propose solutions.
  - c. Identify potential partnership opportunities with transportation providers.
  - d. Identify cost and funding source.
- 4) Library and Community Services staff will study the potential of Senior Safety Zones around the Senior Center and other senior housing facilities.

## 3) Housing

Goal: Promote existing and develop new resources that enable older adults to stay in their current housing.

Lack of affordable housing and the high cost of living in Sunnyvale is one of the major issues for older adults. The Community Development Department is currently creating a Housing Element study to identify possible solutions related to the concerns mentioned in our survey and focus groups – the need to preserve mobile home parks, lack of affordable housing and need for age-friendly features in housing.

Additionally, the Age-Friendly Survey also revealed:

- 90% of respondents felt it was very important or extremely important to have home repair contractors who are trustworthy, do quality work and are affordable.
- 80% of the respondents felt it was very important or extremely important to have a home repair service for low-income and older adults that helps with repairs.

#### **Objectives:**

- 1) Promote visibility of available housing resources.
- 2) Provide education on home safety and home modifications programs.
- 3) Provide workshops on existing housing programs, including home safety and modifications. (e.g., affordable home repair programs).

"Affordable housing for low-income seniors is getting harder and harder to find. Many senior complexes which used to provide a supportive, active community for seniors have been bought by other companies that seem to have no interest in their residents other than for income. The "senior community" aspect of these complexes has vanished."

## 4) Social Participation

Goal: Create opportunities within the community for social participation through new partnerships and services.

Per WHO's Global Age-friendly Cities Guide, social participation and strong social supports are important to health and well-being. Areas to consider include accessibility of activities, affordability and the range of opportunities meeting the needs of a culturally diverse community (WHO, 2007).

Priorities identified from the Age-Friendly survey respondents showed that:

- 65% or more of those surveyed felt it was very important or somewhat important to have activities specifically geared for older adults, activities that offer older adult discounts and activities that involve young and old people together.
- 77% indicated that it was very important or extremely important to have accurate and widely publicized information about social activities.
- 81% felt it was very important or extremely important to have activities that are affordable to all residents.

#### **Objectives:**

- 1) Explore partnerships with local community-based organizations to address gaps in services offered at the Senior Center.
- 2) Explore providing membership or program scholarships.
- 3) Expand programming to alternative sites throughout the City.

"Other neighboring senior centers do not charge membership fees or fees to access certain activities (fitness center, computers) in their senior center facilities as Sunnyvale does. Sunnyvale Senior Center should adopt the same principles and not charge a membership fee or other access fees."

Goal: Maintain and increase older adult access to technology, helping older adults stay connected with the community.

Technology is rapidly evolving in today's environment. While more older adults are using technology now than in the past, barriers still exist, such as isolation, income and language. Additionally, technology is increasingly used to support older adults aging in place. Being able to keep up with the changes and provide ongoing support is important to stay connected to the community.

#### **Objectives:**

- 1) Promote digital literacy among older adults through partnerships with the Library and other community partners.
- Provide workshops and classes to educate older adults on current technology advancements.
- 3) Maintain the Senior Center computer lab with current technology and assistance.

## 5) Respect and Social Inclusion

Goal: Provide program and service opportunities leading to decreased social isolation among older adults.

AARP released findings from a national survey of adults 45 and older regarding loneliness and social connections. Key findings revealed that, among adults age 45 and older, 1 in 3 report being lonely. Older adults with lower incomes are at greater risk (AARP Research, 2018). Along with increasing social connections, improving the public image of aging is important. A recent NY Times article highlighted a study from the World Health Organization that showed older people who have a positive view of aging are more likely to recover from a disability than those who believe negative aging stereotypes (Span, 2019). Loneliness is likely to be a problem faced by older adults in Sunnyvale as over 40% of Sunnyvale's seniors live alone. Addressing social isolation poses more challenges for seniors that live alone and have limited incomes.

#### **Objectives:**

- 1) Explore intergenerational opportunities within the Library and Community Services Division and local agencies.
- 2) Expand programs to reach isolated or homebound older adults.
  - a. Partner with the Library on their homebound delivery service to identify participants that could use additional resources.
  - b. Explore the development of a volunteer program to increase the number of social opportunities for homebound/isolated older adults.

Goal: Explore adapting our current services and programs to support older adults with disabilities or disabling conditions.

The National Council for Therapeutic Recreation defines therapeutic recreation as activity-based interventions to address the needs of individuals with illnesses and/or disabling conditions to improve their psychological and physical health, recovery and overall well-being. The City of Sunnyvale currently provides therapeutic recreation programs for children and young adults, but has not yet incorporated therapeutic recreation programs for older adults. In a Centers for Disease Control Fact Sheet, 61 million adults in the United States live with a disability and 2 in 5 adults 65 years and older will have some type of disability (CDC Fact Sheet).

#### **Objectives:**

- 1) Increase programming opportunities for older adults with disabilities.
  - a. Assess current services offered in Sunnyvale and the surrounding area.
  - b. Develop, promote and implement appropriate programs or services based on identified needs in the community.
- 2) Increase awareness of dementia-friendly practices in the Community Center.
- 3) Develop an inclusion strategy.

"I cannot participate in classes because of a hearing loss....even with hearing aids and "so called" microphones, I cannot hear and it is very frustrating."

## 6) Civic Participation and Employment

Goal: Connect older adults with volunteer and employment opportunities.

The Corporation for National and Community Service (CNCS) did a study in 2015 to look at the health benefits of volunteering as an older adult. The study found that two-thirds of the volunteers reported a decrease in their sense of isolation along with fewer symptoms of depression (Hayes 2016).

When asked about civic engagement and employment, the Age-Friendly Community Survey highlighted the following:

- More than 70% surveyed felt it was very important or extremely important to have: a range of volunteer activities to choose from that are easy to find, have adequate volunteer training and have the opportunity for older adults to participate in decision making bodies.
- Of the 41% that were still employed in some manner, 58% said it was very likely or extremely likely that they would continue to work for as long as possible.
- Having a range of flexible job opportunities and job training opportunities was very important or extremely important to 58% of the respondents.

#### **Objectives:**

- 1) Promote job opportunities and provide employment workshops / trainings for older adults.
  - a. Dedicate a space at the Senior Center to post job and volunteer opportunities.
  - b. Partner with local agencies to provide employment workshops at the Senior Center or other locations throughout the City.
- 2) Promote volunteer opportunities and provide volunteer trainings.
  - a. Evaluate current volunteer opportunities.
  - b. Identify new volunteer opportunities within the Department of Library and Community Services or through community partners.
  - c. Develop and implement a plan to market volunteer opportunities.



## 7) Communication and Information

Goal: Promote Senior Center diversity through culturally appropriate programs and communication strategies.

Sunnyvale prides itself on being a diverse community. The General Plan called for increasing the participation of minority or foreign-born residents in the overall life of the community (General Plan, 2011). Per the Census American Community Survey (2013-2017), over 56% of Sunnyvale households speak a primary language other than English. The fastest growing segment of the population is Asian, which increased from 41.15% to 44.8% from the prior ACS survey (2008-2012). These changing demographics challenge the City to evaluate its ability to engage residents in a culturally-appropriate manner and to ensure its service delivery system is responsive to community needs. In response, the City has proposed a study issue to create a more inclusive culture and ensure City processes have equitable outcomes for all Sunnyvale residents.

Respondents of the Age-Friendly Community Survey also highlighted that:

- 92% of those surveyed turned to the internet for resources for older adults, followed by senior centers at 88%.
- More than 90% felt it was either somewhat important, very important or extremely
  important to have the following: access to community information in one central
  source, clearly displayed printed community information in large lettering, free access
  to computers and internet in public places, and community information that is delivered
  in person to those that may not be able to leave their home.
- 82% would prefer community information available in several different languages.

#### **Objectives:**

- 1) Ensure that all program and service information is available across multiple formats and culturally accessible.
- 2) Work with Communications to identify and explore strategies to improve usability of the Senior Center website.
- 3) Coordinate information sharing about culturally diverse programs for older adults among community partners.



Age-Friendly

"I took care of an elderly father who passed away a couple of years age, and a mother that had severe dementia who passed away last year. It is important that the community have a clear understanding of the issues and challenges involved in dealing with the elderly. In addition, the community needs to be more cooperative with facilities that care for elderly – unfortunately, more and more will be needed as the population ages and we need to work with them and not provide roadblocks against them or make it difficult for them to operate within the community"

## 8) Community Support and Health Services

Goal: Increase health and wellness services and programs for older adults.

Community support and health services are important to older adults' ability to maintain their health and independence (WHO, 2007). The Age-Friendly Community survey showed that access to doctors who listened, who were respectful and who provided affordable care were important aspects of care. When it came to overall health and exercise, the survey found that:

- 93% of those surveyed rated their health as either good, very good or excellent when compared to peers their age. 98% felt that it was important to remain physically active for as long as possible.
- 88% indicated they exercise more than one time a week, with 35% exercising every day.
- 80% or more felt that it was very important or extremely important to have the
  following: conveniently located health and social services, information easily available
  on health and supportive services, well-trained and affordable home health providers,
  affordable assisted living facilities and respectful and helpful hospital or clinic staff.

#### **Objectives:**

- 1) Assess current health and wellness services provided within the Senior Center, local hospitals, and/or community health organizations.
  - a. Identify gaps in services and resources.
- 2) Offer targeted programs, with a focus on evidence-based programs (EBP's) to meet specific needs of older adults' health conditions. Identify alternative caregiver programs and services that could be offered through partner organizations or the Senior Center.
  - a. Assess current caregiver programs and services to identify needs and gaps.
  - b. Implement new support groups for caregivers within the Senior Center.
  - c. Identify ways to provide additional caregiver support within the care management team at the Senior Center.

## Goal: Increase awareness of and inclusion of older adults in emergency preparedness planning.

Emergency preparedness is important for all ages, but as adults age they may face additional challenges in an emergency. Being isolated, having limited mobility or other chronic conditions affect how older adults may respond in an emergency (CDC, 2019).

## **Objectives:**

- 1) Identify and partner with local agencies to provide emergency preparedness trainings for older adults throughout the City.
- 2) Develop a plan to address potential service gaps for isolated older adults in an emergency.
  - a. Explore models utilized in other cities/counties for reaching isolated older adults.
  - b. Work with Senior Center Care Managers to identify clients needing additional help during emergencies.



#### **IMPLEMENTATION STRATEGY**

The implementation strategy summarizes the goals from each domain and identifies potential community partners, anticipated fiscal impact of the projects, who will be responsible for the collection of metrics and the timeframe. The initial analysis was done by City staff and then will be reviewed by the Age-Friendly Advisory Group along with the associated departments on an annual basis.

0=Staff Time or existing resources / + = \$1-\$1,000 / ++ = \$1,001-\$5,000 / +++ = \$5,001 or more				
Strategies	Community	Fiscal	Metrics / Responsible	Timeframe
	Partners	Impact	Department	Short Term:0-1
		(0,+,++		Mid Term: 1-2
		,+++)		Long Term: 2-3
				Ongoing
1) Outdoor Spaces	and Buildings			
Goal:				
To promote Sunny	vale as a safe and	accessible	e city for all ages.	
1. Promote	Department of	0	Senior Center Staff	Short Term
pedestrian safety	Public Safety,		1) Number of	
among older	California		participants	
adults in the	Walks, County		attending	
community.	of Santa Clara		educational	
			seminars.	
			<ol><li>Number of walking</li></ol>	
			groups and	
			workshops.	
2. Provide a	Department of	0	Senior Center Staff	Short Term
forum for older	Public Works,		1) Number of	
adults that	Community		participants that	
promotes	Volunteers,		provide input.	
walkability, safe	California			
transit options	Walks			
and information				
sharing among				
providers.				
3. Utilize parks to	Library and	0	Senior Center Staff	Mid Term
promote exercise	Community		1) Number of	
and programming	Services,		programs placed in	
opportunities.	Neighborhood		park buildings	
	Groups			
4. Educate local	Chamber of	0	Senior Center Staff	Long Term
retailers in age-	Commerce,		1) Number of	
friendly practices.	Local		businesses that	
	Businesses,		receive training.	

Age-Friendly Sunnyvale

0=Staff Time or existing	resources / + = \$1-\$1	,000 / ++ =	\$1,001-\$5,000 / +++ = \$5,001 or mo	ore
Strategies	Community	Fiscal	Metrics / Responsible	Timeframe
	Partners	Impact	Department	Short Term:0-1
		(0,+,++		Mid Term: 1-2
		,+++)		Long Term: 2-3
				Ongoing
	Other City			
	Departments			
2) Transportation				
Goal:				
Provide access, resou	arces, and opportun	ities for o	lder adult mobility options.	
1. Develop a	County of	0	Senior Center Staff	Mid Term
transportation	Santa Clara,		1) Number of guides	
guide for older	VTA, Heart of		distributed	
adults to	the Valley		2) Number of people	
encourage use of			surveyed that	
alternative			demonstrated they	
mobility options.			would be more willing	
			to use public transit	
			after travel training.	
			_	
2. Continue	CHP, CHP	0	Senior Center Staff	Short Term
offering driver	Volunteers,		1) Number of	
safety classes.	AARP		participants served	
			by driver safety	
			classes.	
3. Conduct a	Heart of the	+++	Library and Community	Mid Term
feasibility study	Valley, West		Services	
on the	Valley		1) Pilot program	
development of a	Community		identified.	
pilot	Services			
transportation				
program.				
programm				
4. Study the	County of	0	Senior Center Staff	Long Term
potential of	Santa Clara,		1) Area to place a	20118 1 01111
Senior Safety	California		Senior Safety Zone	
Zones around the	Walks		is identified.	
Senior Center and	1133		is identified.	
other senior				
housing facilities.				
moderning racinties.				
	l	l		

Age-Friendly Sunnyvale Page 27

0=Staff Time or existing	g resources / + = \$1-\$3	1,000 / ++ =	\$1,001-\$5,000 / +++ = \$5,001 or m	ore
Strategies	Community Partners	Fiscal Impact (0,+,++ ,+++)	Metrics / Responsible Department	Timeframe Short Term:0-1 Mid Term: 1-2 Long Term: 2-3 Ongoing
3) Housing				
Goal:	nd dayalan nayı r	ocourcos	that enable older adults to st	ov in their
current housing.	nd develop new i	esources	that enable older addits to st	ay iii tileli
1. Promote	Rebuilding	0	Senior Center Staff	Ongoing
visibility of	Together,		1) Number of	Oligonia
housing	Housing		workshops held	
resources.	Department,		2) Number of	
	County of		attendees	
	Santa Clara		3.1133000	
2. Develop a	Rebuilding	0	Senior Center Staff	Mid Term
system and list of	Together,		1) Number of repair	
reliable home	Heart of the		providers vetted	
repair providers.	Valley		2) Number of referrals	
	,		provided	
3. Provide	Rebuilding	0	Senior Center Staff	Mid Term
workshops on	Together,		1) Number of	
existing housing	Community		workshops and	
programs,	Development		attendees.	
including home	Department,		2) Number of older	
safety and	County of		adults surveyed	
modifications.	Santa Clara		who demonstrate	
(e.g., affordable			increased	
home repair			knowledge of	
programs).			housing policies.	
4) Social Participat	tion			
Goal:				
		munity fo	or social participation through	n new
partnerships and s	ervices.			
1. Explore	Volunteer	0	Senior Center Staff	Short Term
partnerships with	Organizations,		1) Number of	
local community	Local Non-		community based	
based	Profits		organizations	
organizations to			reached out to	
address gaps in				
services offered				

0=Staff Time or existing	g resources / + = \$1-\$1	1,000 / ++ =	\$1,001-\$5,000 / +++ = \$5,001 or m	ore
Strategies	Community Partners	Fiscal Impact (0,+,++ ,+++)	Metrics / Responsible Department	Timeframe Short Term:0-1 Mid Term: 1-2 Long Term: 2-3 Ongoing
at the Senior Center.				
2. Explore providing memberships or program scholarships.	Library and Community Services	+++	Library and Community Services  1) Number of subsidies provided	Long Term
3. Expand programming to alternative sites throughout the City.	Local churches, Non-Profit Agencies, Mobile Home Parks, Senior Housing	+	Senior Center Staff  1) Number of alternative sites utilized	Mid Term
Goal:  Maintain and incre		cess to te	chnology, helping older adul	ts stay

connected with the community.

1. Promote digital literacy among older adults through partnerships with the library and other community partners.	Library, Local Volunteer Groups, Local Businesses	0	Senior Center Staff  1) Number of technology programs increased.	Ongoing
2. Provide workshops and classes to educate older adults on current technology advancements.	Local Businesses, Technology Companies, Other Senior Centers	0	Senior Center Staff  1) One technology fair will be held per year.  2) Increase in workshops that specialize in gerontechnology.	Long Term
3. Maintain the Senior Center computer lab with	Information Technology Department	++	Senior Center Staff  1) New equipment and classes offered.	Mid Term

0=Staff Time or existing resources / + = \$1-\$1,000 / ++ = \$1,001-\$5,000 / +++ = \$5,001 or more					
Strategies	Community	Fiscal	Metrics / Responsible	Timeframe	
	Partners	Impact	Department	Short Term:0-1	
		(0,+,++		Mid Term: 1-2	
		,+++)		Long Term: 2-3	
				Ongoing	
current					
technology and					
assistance.					

## 5) Respect and Social Inclusion

#### Goal:

Provide program and service opportunities leading to decreased social isolation among older adults.

1. Explore	Library and	0	Senior Center Staff	Ongoing
intergenerational	Community		1) Number of	
opportunities	Services, Local		intergenerational	
within the Library	Schools,		programs provided.	
and Community	Community			
Services Division	Volunteers			
and local				
agencies.				
2. Expand	Library and	++	Senior Center Staff	Mid Term
programs to reach	Community		<ol> <li>Increase in the</li> </ol>	
isolated or	Services,		number of isolated	
homebound older	Sunnyvale		older adults	
adults.	Community		reached.	
	Services			
1 - •				

#### Goal:

Explore adapting our current services and programs to support older adults with disabilities or disabling conditions.

1. Increase programming opportunities for older adults with disabilities.	Local Community Colleges, Hospitals	0	Senior Center Staff  1) Increase in the number of therapeutic programs.	Mid Term
2. Increase awareness of dementia friendly practices in the	County of Santa Clara, Alzheimer's Association	0	Senior Center Staff  1) Number of City employees trained to be Dementia Friends	Mid Term

0=Staff Time or existing	resources / + = \$1-\$1	,000 / ++ =	\$1,001-\$5,000 / +++ = \$5,001 or mo	ore
Strategies	Community Partners	Fiscal Impact (0,+,++ ,+++)	Metrics / Responsible Department	Timeframe Short Term:0-1 Mid Term: 1-2 Long Term: 2-3 Ongoing
community center.				
3. Develop an inclusion strategy for older adults.	Other City Therapeutic Providers	0	Senior Center Staff Inclusion strategy is developed.	Mid Term
6) Civic Participatio	n and Employmer	nt		
Goal:	te with volunteer	and ampl	oyment opportunities.	
1. Promote job / volunteer opportunities and provide employment workshops / trainings for older adults.	Human Resources, NOVA	0	Senior Center Staff  1) Increase number of employment workshops provided.  2) Create a volunteer recruitment board at Senior Center	Short Term
2. Promote volunteer opportunities and provide volunteer trainings.	Human Resources, Community Organizations	0	Senior Center Staff  1) Number of different volunteer opportunities created.	Mid Term
7) Communication	and Information			
Goal: Promote Senior Cercommunication str	•	ugh cultu	ırally appropriate programs a	nd
1. Ensure that all program and service information is available across multiple formats and culturally accessible.	Library and Community Services, Translation Services	++	Senior Center Staff  1) Number of documents translated into alternative languages.	Short Term

0=Staff Time or existing resources / + = \$1-\$1,000 / ++ = \$1,001-\$5,000 / +++ = \$5,001 or more						
Strategies	Community Partners	Fiscal Impact (0,+,++ ,+++)	Metrics / Responsible Department	Timeframe Short Term:0-1 Mid Term: 1-2 Long Term: 2-3 Ongoing		
2. Work with Communications to identify and explore strategies to improve usability of Senior Center website.	Library and Community Services, CMO	0	Senior Center Staff  1) Increase in the number of social media posts  2) Increase in the number of followers.	Short Term		
3. Coordinate information sharing about culturally diverse programs for older adults among community partners.	211, Local Non- Profits, Oder Adult Housing, Mobile Home Parks	0	Senior Center Staff  1) Increase in partnerships	Mid Term		
8) Community Support and Health Services						
Goal:						
Increase health and wellness services and programs for older adults.						
1. Assess current health and wellness services provided within the Senior Center, local hospitals and/or community health organizations.	Local Hospitals, Other Senior Centers, Community Health Providers	0	Senior Center Staff  1) Number of new programs developed through partnership.	Mid Term		
2. Identify alternative caregiver programs and services that could be offered through partner	Local Hospitals, Community Providers, Care Managers	+	Senior Center Staff  1) Increase in number of caregiver programs provided.	Mid Term		

Age-Friendly Sunnyvale Page 32

0=Staff Time or existing resources / + = \$1-\$1,000 / ++ = \$1,001-\$5,000 / +++ = \$5,001 or more							
Strategies	Community Partners	Fiscal Impact (0,+,++ ,+++)	Metrics / Responsible Department	Timeframe Short Term:0-1 Mid Term: 1-2 Long Term: 2-3 Ongoing			
organizations or the Senior Center.							
Goal: Increase awareness of and inclusion of older adults in emergency preparedness planning.							
1. Identify and partner with local agencies to provide emergency preparedness trainings for older adults throughout the City.	County EMS, Red Cross, Department of Public Safety	0	Senior Center Staff  1) Number of programs offered.  2) Participants surveyed who felt they were more prepared in case of emergency.	Ongoing			
2. Develop a plan to address potential service gaps for isolated older adults in an emergency.	County EMS, Red Cross, Department of Public Safety	0	Senior Center Staff  1) Final plan developed.	Mid Term			

#### References

- AARP Livability Index Web-based Tool to Measure Community Livability. (n.d.) Retrieved May 10, 2019 from: <a href="https://livabilityindex.aarp.org/">https://livabilityindex.aarp.org/</a>
- AARP. (n.d.). AARP Community Survey Questionnaire Template Download. Retrieved April 27, 2019, from https://www.aarp.org/livable-communities/info-2014/aarp-community-survey-questionnaire.html
- AARP. (n.d.). An Introduction to the AARP Network of Age-Friendly Communities. Retrieved April 27, 2019, from <a href="https://www.aarp.org/livable-communities/network-age-friendly-communities/info-2014/an-introduction.html">https://www.aarp.org/livable-communities/network-age-friendly-communities/info-2014/an-introduction.html</a>
- AARP. (n.d.) The AARP Network of Age-Friendly Communities. Retrieved April 27, 2019 from: <a href="https://www.aarp.org/content/dam/aarp/livable-communities/livable-documents/documents-2015/AARP-action-planning-webinar-age-friendly-communities-v5.pdf">https://www.aarp.org/content/dam/aarp/livable-communities/livable-documents/documents-2015/AARP-action-planning-webinar-age-friendly-communities-v5.pdf</a>
- A National Survey of Adults 45 and Older, Loneliness and Social Connections (Rep.). (n.d.). AARP. doi:https://connect2affect.org/wpcontent/uploads/2018/09/AARP-740C-Loneliness-Report- v3-with-LOGO-TAG.pdf
- About Recreational Therapy. (n.d.). Retrieved April 27, 2019, from <a href="https://www.nctrc.org/about-nctc/about-recreational-therapy/">https://www.nctrc.org/about-nctc/about-recreational-therapy/</a>
- California Department of Aging. (n.d.). Data & Statistics Facts about California's Elderly. Retrieved April 27, 2019, from <a href="https://www.aging.ca.gov/data">https://www.aging.ca.gov/data</a> and statistics/facts about elderly/
- City Governance. (n.d.). Retrieved April 27, 2019, from <a href="https://sunnyvale.ca.gov/government/council/citygovernance.htm">https://sunnyvale.ca.gov/government/council/citygovernance.htm</a>
- County of Santa Clara (2017). Older adults' Agenda Annual Report 2017. Retrieved from: <a href="http://www.agefriendlysiliconvalley.org/wp-content/uploads/Older adults-Agenda-2017-Annual-Report-.pdf">http://www.agefriendlysiliconvalley.org/wp-content/uploads/Older adults-Agenda-2017-Annual-Report-.pdf</a>
- Department of Library and Community Services (n.d.). Retrieved April 27, 2019, from: <a href="https://sunnyvale.ca.gov/services/departments/lcs.htm">https://sunnyvale.ca.gov/services/departments/lcs.htm</a>
- Department of Public Safety (n.d.). Retrieved April 27, 2019, from: <a href="https://sunnyvale.ca.gov/services/departments/dps.htm">https://sunnyvale.ca.gov/services/departments/dps.htm</a>
- Department of Public Works (n.d.). Retrieved April 27, 2019, from: <a href="https://sunnyvale.ca.gov/services/departments/dpw.htm">https://sunnyvale.ca.gov/services/departments/dpw.htm</a>

- Elder Index Result. (n.d.). Retrieved May 10, 2019, from <a href="http://www.basiceconomicsecurity.org/El/location.aspx">http://www.basiceconomicsecurity.org/El/location.aspx</a>
- Emergency Preparedness for Older Adults | Features | CDC. (n.d.). Retrieved April 27, 2019, from <a href="https://www.cdc.gov/features/older-adult-emergency/index.html">https://www.cdc.gov/features/older-adult-emergency/index.html</a>
- Environmental Services (n.d.). Retrieved April 27, 2019, from: <a href="https://sunnyvale.ca.gov/services/departments/esd.htm">https://sunnyvale.ca.gov/services/departments/esd.htm</a>
- Finance (2019). Retrieved April 27, 2019, from: https://sunnyvale.ca.gov/services/departments/fin.htm
- Hayes, K. (2017, July 27). Health Benefits Reported Among Older adult Corps Volunteers. Retrieved May 11, 2019, from <a href="https://www.aarp.org/health/healthy-living/info-2017/health-benefits-volunteering-older adults-fd.html">https://www.aarp.org/health/healthy-living/info-2017/health-benefits-volunteering-older adults-fd.html</a>
- Housing Strategy. (n.d.). Retrieved April 27, 2019, from <a href="https://sunnyvale.ca.gov/property/housing/strategy.htm">https://sunnyvale.ca.gov/property/housing/strategy.htm</a>
- Human Resources (n.d.). Retrieved April 27, 2019, from: <a href="https://sunnyvale.ca.gov/services/departments/hrd.htm">https://sunnyvale.ca.gov/services/departments/hrd.htm</a>
- NOVA (n.d.). Retrieved April 27, 2019, from: <u>https://sunnyvale.ca.gov/services/departments/nova.htm</u>
- Span, P. (April 26, 2019). Ageism: A 'Prevalent and Insidious' Health Threat. Retrieved from: https://www.nytimes.com/2019/04/26/health/ageism-elderly-health.html
- Sunnyvale General Plan Community Character (2011). Retrieved from: <a href="https://sunnyvale.ca.gov/civicax/filebank/blobdload.aspx?blobid=23731">https://sunnyvale.ca.gov/civicax/filebank/blobdload.aspx?blobid=23731</a>
- Sunnyvale General Plan Community Vision (2011). Retrieved from: https://sunnyvale.ca.gov/civicax/filebank/blobdload.aspx?blobid=23730
- Sunnyvale Top 30 Project Summaries (n.d.). Retrieved April 27, 2019, from: <a href="https://sunnyvale.ca.gov/about/summaries.htm">https://sunnyvale.ca.gov/about/summaries.htm</a>
- US Census Bureau. (n.d.). 2012-2016 American Community Survey 5-Year Estimates. Census.gov. Retrieved April 27, 2019, from <a href="https://www.census.gov/">https://www.census.gov/</a>
- U.S. Census Bureau. (n.d). 2005 Census. Census.gov. Retrieved April 27, 2019, from https://www.census.gov/

- Wood, S. (Jan. 3, 2019). Sunnyvale Gets America's Top Safe City Ranking. Retrieved from: https://patch.com/california/mountainview/sunnyvale-gets-americas-top-safe-city-ranking
- World Health Organization. (2007). Global Age Friendly Cities: A Guide. Retrieved from: <a href="https://www.who.int/ageing/publications/Global age friendly cities Guide English.pdf">https://www.who.int/ageing/publications/Global age friendly cities Guide English.pdf</a>

World Population Review. (n.d.) Santa Clara County Population. Retrieved April 27, 2019, from <a href="http://worldpopulationreview.com/california-counties/santa-clara-county/">http://worldpopulationreview.com/california-counties/santa-clara-county/</a>

World Population Review. (n.d.) Sunnyvale Ca Population. Retrieved April 27, 2019, from <a href="http://worldpopulationreview.com/us-cities/sunnyvale-ca/">http://worldpopulationreview.com/us-cities/sunnyvale-ca/</a>